Outdoor 802.11ac 2x2:2 Wi-Fi Access Point



DATA SHEET



BENEFITS

GOOD OUTDOOR WI-FI

Industrial-grade IP-67 hardened enclosures (-20°C to +65°C).

GREAT WI-FI PERFORMANCE

Provide a great user experience no matter how challenging the environment with BeamFlex+™ adaptive antenna technology using up tp 64-directional antenna patterns.

AUTOMATE OPTIMAL THROUGHPUT

Improve performance automatically with ChannelFly™ and machine learning, which finds less congested Wi-Fi channels with dynamic RF channel selection.

MORE THAN WI-FI

Support services beyond Wi-Fi with <u>Ruckus</u> <u>IoT Suite</u>, <u>Cloudpath</u> security and onboarding software, <u>SPoT</u> Wi-Fi locationing engine, and SCI network analytics.

Modern users expect reliable connectivity on their mobile devices—anywhere, anytime. But in crowded outdoor venues with thousands of users and constant RF noise and interference, they are often frustrated by poor coverage, dropped connections, and reduced data rates. These bad Wi-Fi experiences can easily translate to negative perceptions of the venue overall.

The Ruckus T300 Series of dual-band 802.11ac outdoor access points provide consistent, reliable Wi-Fi connectivity in crowded public venues, at an affordable price. Available with either internal omni-directional antennas or optional external 5GHz antenna support, the T300 Series uses patented Ruckus antenna optimizations and interference mitigation technologies to extend range, improve throughput, and deliver industry-leading 802.11ac performance to every connected client. At the same time, the T300 Series is designed for fast, simple installation with an ultra-lightweight, low-profile, IP 67-rated enclosure that can stand up to the rigors of outdoor deployments.


The Ruckus T300 Series is perfect for high-density public venues such as airports, conventions centers, plazas and malls, and other dense urban environments. By providing a superior Wi-Fi experience to every user in high-capacity outdoor spaces, venue operators can improve guest satisfaction and loyalty, deliver new kinds of wireless location-based services, and increase revenues.

The Ruckus T300 Series incorporates patented technologies found only in the Ruckus Wi-Fi portfolio.

- Extended coverage with patented BeamFlex+ utilizing multi-directional antenna patterns.
- Improve throughput with ChannelFly, which dynamically finds less congested Wi-Fi channels to use.

Whether you're deploying ten or ten thousand APs, the T300 Series is also easy to manage through Ruckus' appliance, virtual, and cloud management options.

BeamFlex+ Adaptive Antenna



RUCKUS T300: DUAL-BAND 802.11AC 2X2:2, 1167 MBPS

Internal omni directional antenna for 2.4GHz and 5GHz

- Well suited to high-density deployments
- Best for omni coverage and high capacity



RUCKUS T300E: DUAL-BAND 802.11AC 2X2:2, 1167 MBPS

Internal omni directional antenna for 2.4GHz and 5GHz, support for optional external 5GHz antennas

- Well suited to high-density deployments
- Best for "greenfield" applications requiring 2.4GHz access and long range 5GHz SmartMesh wireless meshing technology**





ACCESS POINT ANTENNA PATTERN

Ruckus' BeamFlex+ adaptive antennas allow the T300 AP to dynamically choose among a host of antenna patterns (up to 64 possible combinations) in real-time to establish the best possible connection with every device. This leads to:

- Better Wi-Fi coverage
- Reduced RF interference

Traditional omni-directional antennas, found in generic access points, oversaturate the environment by needlessly radiating RF signals in all directions. In contrast, the Ruckus BeamFlex+ adaptive antenna directs the radio signals per-device on a packet by-packet basis to optimize Wi-Fi coverage and capacity in real-time to support high device density environments. BeamFlex+ operates without the need for device feedback and hence can benefit even devices using legacy standards.

Figure 1. Example of BeamFlex+ pattern

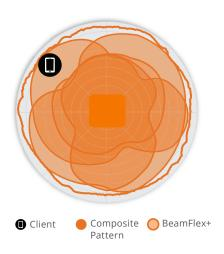


Figure 2. T300 2.4GHz Azimuth Antenna Patterns



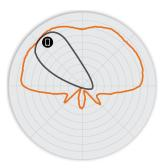
Figure 3. T300 5GHz Azimuth Antenna Patterns



Figure 4. T300 2.4GHz Elevation Antenna Patterns



Figure 5. T300 5GHz Elevation Antenna Patterns



Note: The outer trace represents the composite RF footprint of all possible BeamFlex+ antenna patterns, while the inner trace represents one BeamFlex+ antenna pattern within the composite outer trace.

WI-FI	
Wi-Fi Standards	• IEEE 802.11a/b/g/n/ac Wave 2
Supported Rates	 802.11ac: 6.5 to 1167Mbps (MCS0 to MCS9, NSS = 1 to 2 for VHT20/40/80) 802.11n: 6.5 Mbps to 600Mbps (MCS0 to MCS15) 802.11a/g: 54, 48, 36, 24, 18, 12, 9, 6Mbps 802.11b: 11, 5.5, 2 and 1 Mbps
Supported Channels	• 2.4GHz: 1-13 • 5GHz: 36-64, 100-144, 149-165
МІМО	• 2x2 SU-MIMO
Spatial Streams	• 2 SU-MIMO
Channelization	• 20, 40, 80MHz
Security	WPA-PSK, WPA-TKIP, WPA2 AES, 802.11i, Dynamic PSK WIPS/WIDS
Other Wi-Fi Features	WMM, Power Save, Tx Beamforming, LDPC, STBC, 802.11r/k/v Hotspot Hotspot 2.0 Captive Portal WISPr

RF		
Antenna Type	BeamFlex+ adaptive antennas with polarization diversity Adaptive antdenna that provides 64 unique antenna patterns per chain	
Antenna Gain (max)	2.4GHz: 2dE5GHz: 3dBi	3i
Peak Transmit Power (aggregate across MIMO chains)	• 2.4GHz: 26dBm • 5GHz: 25dBm	
BeamFlex+ SINR Transmit Power Gain*	• Up to 6 dB	
BeamFlex+ SINR Receive Power Gain*	• Up to 4 dB	
Minimum Receive Sensitivity ¹	-100dBm for 2.4GHz -94dBm for 5GHz	
Frequency Bands	U-NII-2AU-NII-2C	2.4-2.484GHz 5.15-5.25GHz 5.25-5.35GHz 5.47-5.725GHz 5.725-5.85GHz

2.4GHZ RECEIVE SENSITIVITY			
H1	720	НТ	40
MCS0	MCS7	MCS0	MCS7
-92	-76	-89	-73

5GHZ RECEIVE SENSITIVITY					
VH	T20	VH	T40	VH	T80
MCS0	MCS7	MCS0	MCS7	MCS0	MCS7
-95	-76	-92	-74	-90	-69

 ^{*} BeamFlex gains are statistical system level effects translated to enhanced SINR based on observations over time in real-world conditions with multiple APs and many clients.
 1 Rx sensitivity varies by band, channel width and MCS rate.
 2 Refer to Unleashed datasheets for SKU ordering information.

2.4GHZ TX POWER TARGET		
Rate	Pout (dBm)	
MCS0 HT20	23	
MCS7 HT20	17	
MCS0 HT40	23	
MCS7 HT40	15	

5GHZ TX POWER TARGET		
Rate	Pout (dBm)	
MCS0 VHT20	22	
MCS7 VHT20	16	
MCS0 VHT40, VHT80	22	
MCS7 VHT40, VHT80	18	

PERFORMANCE AND CAPACITY	
Peak PHY Rates	• 2.4GHz: 300Mbps • 5GHz: 867Mbps
Client Capacity	• Up to 512 clients per AP
SSID	• Up to 32 per AP

RUCKUS RADIO MANAGEMENT		
Antenna Optimization	BeamFlex+ Polarization Diversity with Maximal Ratio Combining (PD-MRC)	
Wi-Fi Channel Management	ChannelFly Background Scan Based	
Client Density Management	Adaptive Band BalancingClient Load BalancingAirtime FairnessAirtime-based WLAN Prioritization	
SmartCast Quality of Service	QoS-based schedulingDirected MulticastL2/L3/L4 ACLs	
Mobility	SmartRoam	
Diagnostic Tools	Spectrum Analysis SpeedFlex	

NETWORKING	
Controller Platform Support	 SmartZone ZoneDirector Unleashed² Cloud Wi-Fi Standalone
Mesh	 SmartMesh™ wireless meshing technology. Self- healing Mesh
IP	• IPv4, IPv6
VLAN	802.1Q (1 per BSSID or dynamic per use based on RADIUS) VLAN Pooling Port-based
802.1x	Authenticator & Supplicant
Tunnel	• L2TP, GRE, Soft-GRE
Policy Management Tools	 Application Recognition and Control Access Control Lists Device Fingerprinting Rate Limiting

PHYSICAL INTERFACES	
Ethernet	• 1 x 1GbE port, RJ-45

PHYSICAL CHARACTERISTICS		
Physical Size	• 23.9(L) x 19.5(W) x 11.0(H) cm • 9.4(L) x 7.5(W) x 4.3(H) in	
Weight	2.1 lbs (1 kg) with bracket2 lbs (0.9 kg) without bracket	
Ingress Protection	• IP-67	
Mounting	Wall Pole Mount 1" to 2.5" diameter	
Physical Security	Hidden latching mechanism Kensington lock T-bar Torx	
Operating Temperature	• -20°C (-4°F) to 65°C (149°F)	
Operating Humidity	• Up to 95%, non-condensing	

POWER ²	
Power Supply	Maximum Power Consumption
802.3af PoE Input (Class 3PD)	• 11W

CERTIFICATIONS AND COMPLIANCE	
Wi-Fi Alliance ⁴	 Wi-Fi CERTIFIED™ a, b, g, n, ac Passpoint®, Vantage
Standards Compliance ⁵	EN 60950-1 Safety EN 60601-1-2 Medical EN 61000-4-2/3/5 Immunity EN 50121-1 Railway EMC EN 50121-4 Railway Immunity IEC 61373 Railway Shock & Vibration UL 2043 Plenum EN 62311 Human Safety/RF Exposure WEEE & ROHS ISTA 2A Transportation

SOFTWARE AND SERVICES		
Location Based Services	• SPoT	
Network Analytics	SmartCell Insight (SCI)	
Security and Policy	Cloudpath	

ORDERING INFORMATION		
901-T300-XX01* (XX = US, WW)	T300, omni, outdoor access point, 802.11ac 2x2:2 internal BeamFlex+ adaptive antenna technology, dual band concurrent, one Ethernet port, PoE input, includes mounting bracket and one year warranty. Does not include PoE injector.	
901-T300-XX-81** (XX = US, WW)	T300e, outdoor access point, 802.11ac 2x2:2 internal BeamFlex+ adaptive antenna technology 2GHz & 5GHz, external 5GHz N-female, dual band concurrent, one ethernet port, PoE input, includes mounting bracket and one year warranty. Does not include PoE injector or external 5GHz antenna.	

See Ruckus Price List for country-specific ordering information. *Requires ZoneDirector 9.8.1, SCG 2.5.1 or vSCG 3.0 or greater Warranty: Sold with a limited lifetime warranty.

For details see: http://support.ruckuswireless.com/warranty.

OPTIONAL ACCESSORIES	
902-0162-XXYY	Spare, PoE Adapter, 10/100/1000BaseT, with power adapter
902-0182-0003	Spare, Outdoor Mounting Bracket, AnyAngle
911-2101-DP01	5 GHz dual polarized high gain 21dBi directional antenna
911-2401-DP01	5 GHz dual polarized high gain 24dBi directional antenna

PLEASE NOTE: When ordering outdoor APs, you must specify the destination region by indicating -US, -WW, or -Z2 instead of XX. When ordering PoE injectors or power supplies, you must specify the destination region by indicating -US, -EU, -AU, -BR, -CN, -IN, -JP, -KR, -SA, -UK, or -UN instead of -XX.

For access points, -Z2 applies to the following countries: Algeria, Egypt, Israel, Morocco, Tunisia, and Vietnam.

Copyright © 2018 Ruckus Networks, an ARRIS company. All rights reserved. No part of this content may be reproduced in any form or by any means or used to make any derivative work (such as translation, transformation, or adaptation) without written permission from Ruckus Networks ("Ruckus"). Ruckus reserves the right to revise or change this content from time to time without obligation on the part of Ruckus to provide notification of such revision or change.

The Ruckus Ruckus Wiseless Park Color Col

The Ruckus, Ruckus Wireless, Ruckus logo, Big Dog design, BeamFlex, ChannelFly, Edgelron, Fastlron, HyperEdge, ICX, IronPoint, OPENG, and Xclaim and trademarks are registered in the U.S. and other countries. Ruckus Networks, Dynamic PSK, MediaFlex, Simply Better Wireless, SmartCast, SmartCell, SmartMesh, SpeedFlex, Unleashed, and ZoneDirector are Ruckus trademarks worldwide. Other names and brands mentioned in these materials may be claimed as the property of others.

Ruckus provides this content without warranty of any kind, implied or expressed, including, but not limited to, the implied warranties of merchantability and fitness for a particular purpose. Ruckus may make improvements or changes in the products or services described in this content at any time. The capabilities, system requirements and/or compatibility with third-party products described herein are subject to change without notice.



350 West Java Dr., Sunnyvale, CA 94089 USA

³ Max power varies by country setting, band, and MCS rate.

⁴ For complete list of WFA certifications, please see Wi-Fi Alliance website.

⁵ For current certification status, please see price list.